

Home Search Collections Journals About Contact us My IOPscience

Nonlinear dynamics of anti-hydrogen in magnetostatic traps: implications for gravitational measurements

This content has been downloaded from IOPscience. Please scroll down to see the full text. 2013 Class. Quantum Grav. 30 205014 (http://iopscience.iop.org/0264-9381/30/20/205014) View the table of contents for this issue, or go to the journal homepage for more

Download details:

IP Address: 169.229.32.136 This content was downloaded on 09/11/2013 at 23:22

Please note that terms and conditions apply.

Class. Quantum Grav. 30 (2013) 205014 (21pp)

# Nonlinear dynamics of anti-hydrogen in magnetostatic traps: implications for gravitational measurements

A I Zhmoginov<sup>1</sup>, A E Charman<sup>1</sup>, R Shalloo<sup>2</sup>, J Fajans<sup>1</sup> and J S Wurtele<sup>1</sup>

<sup>1</sup> Department of Physics, University of California, Berkeley, CA 94720, USA

<sup>2</sup> University College Cork, Western Road, Cork, Ireland

E-mail: azhmogin@berkeley.edu

Received 11 June 2013, in final form 7 September 2013 Published 1 October 2013 Online at stacks.iop.org/CQG/30/205014

#### Abstract

The influence of gravity on anti-hydrogen dynamics in magnetic traps is studied. The advantages and disadvantages of various techniques for measuring the ratio of the gravitational mass to the inertial mass of anti-hydrogen are discussed. Theoretical considerations and numerical simulations indicate that stochasticity may be especially important for some experimental techniques in vertically oriented traps.

PACS numbers: 05.45.-a, 37.10.Gh, 04.80.-y

(Some figures may appear in colour only in the online journal)

#### 1. Introduction

#### 1.1. Background and motivation

Trapping of neutral anti-hydrogen was first achieved in 2010 by the ALPHA collaboration [1] and, by 2011, ALPHA had reported confinement times up to 1000 s [2]. Focus is now shifting from proof-of-principle production and confinement toward precision measurements and tests of fundamental physics.

There are multiple long-term goals motivating anti-hydrogen research: the first is to search for possible CPT violation by examining the spectra of anti-atoms. A first step in this direction was taken in 2012, when ALPHA measured the frequency of transitions between hyperfine levels to a relative precision of  $10^{-3}$  [3]. Future work will concentrate on high precision measurement of this hyperfine splitting, and of the two-photon  $1S \rightarrow 2S$  transition. Another goal is to search for violations of the weak equivalence principle—the equality of the inertial and gravitation mass of any object, independent of its composition or structure.

Initial experiments with sensitivity to gravitational effects of the Earth on neutral antimatter have been conducted [4, 5], and other experiments are planned [6, 7]. The ALPHA collaboration has inferred limits on the ratio  $\mathcal{F} = M/m$  of gravitational mass M to inertial mass m of anti-hydrogen by carefully comparing the simulated and experimentally determined temporal and spatial distributions of anti-hydrogen annihilations observed during the slow turnoff of magnetic trap which confined the anti-atoms. Values of  $\mathcal{F} > 110$  and  $\mathcal{F} < -65$  were rejected [4] at a statistical significance level of 95%. In a 2012 publication on anti-hydrogen trapping [5], the ATRAP collaboration reported a gravitational measurement that rejects  $\mathcal{F}$ values greater than 200 at a  $2\sigma$  level. Their methodology was mentioned only briefly, but is apparently based on counting annihilation events during *radial* field shutdown in their vertical trap. Understanding the possibilities and limitations of these techniques on trapped neutral anti-matter provides the motivation for the present work. Two other experiments intending to test the weak equivalence principle, AEGIS [6] and GBAR [7] also rely on the antiproton decelerator (AD) at CERN, but will use beams of anti-hydrogen rather than trapped populations, and hence their operation is beyond the scope of this paper.

We present here a detailed study of the influence of gravity on the nonlinear classical dynamics of trapped anti-hydrogen and, in particular, how features of the nonlinear dynamics impact gravitational measurement techniques in vertical traps. Horizontal traps will be discussed in more detail elsewhere. Analysis is performed in some generality, but specific numerical examples are motivated by what we infer are the methodology and, roughly, the field geometry used in [5], as well as the possibility of using a vertically-oriented version of the ALPHA trap. Unless we have misunderstood the ATRAP methodology, our simulations and analysis show no effect of gravity at the levels of sensitivity claimed in their measurement, or, indeed, at lower sensitivity.

# 1.2. Dynamical framework

ALPHA [8] and ATRAP [9] trap neutral anti-hydrogen in a quasi-static magnetic minimum created by three sets of external coils: two mirror coils produce a field  $\vec{B}_{\rm m}$  confining the antiatoms axially, and a multipole coil produces a field  $\vec{B}_{\rm p}$  confining them radially. Both the mirror and multipole fields will exhibit spatial variation, and may also have time dependence. These trapping fields are superimposed on a static, uniform background solenoidal field  $\vec{B}_{\rm b} = B_{\rm b} \vec{z}$  (a legacy of the charged-species trapping preceding anti-hydrogen production), which reduces the effective trap depth but also, felicitously, tends to suppress non-adiabatic spin flips in the neutral anti-atoms near the field minimum. The total magnetic field at a position  $\vec{r}$  and time t is then given by the vector sum

$$\vec{B}(\vec{r},t) = \vec{B}_{\rm b} + \vec{B}_{\rm p}(\vec{r},t) + \vec{B}_{\rm m}(\vec{r},t).$$
(1)

The orientation of  $\vec{B}_b$ , which here establishes the longitudinal (z) axis, will be assumed to be either vertical or horizontal, i.e. parallel to or perpendicular to the Earth's local gravitational acceleration  $\vec{g}$ .

The present analysis pre-supposes a number of other simplifying assumptions. A semiclassical approach describes the internal states of the anti-atom quantum mechanically while treating the center-of-mass (COM) degrees of freedom classically. While we allow for the possibility of matter/anti-matter asymmetry in gravitational interactions, such that the anti-atom may have an effective gravitational mass M different from its inertial mass m, we shall here presume, consistent with CPT invariance, that each anti-hydrogen is precisely electrically neutral, so experiences no net external Coulomb nor COM Lorentz forces, but can experience a Zeeman force due to a non-zero expectation value for its magnetic moment, whose magnitude is identical to that of an ordinary hydrogen atom in the corresponding internal quantum state.

Trapping times are sufficiently long so that we may confine attention to anti-atoms which have relaxed to the orbital ground state [10], in which the anti-atom's magnetic moment is dominated by the positron spin, and to low-field-seeking spin states, such that the anti-atoms

can be trapped near a magnetic minimum. (Those anti-atoms in a high-field seeking state quickly hit the trap wall and are thus not considered here.) The effects of the magnetic field on the internal state are small since

$$\mu_{\rm B}B = \frac{1}{2}\hbar\Omega_e \ll \alpha^2 mc^2,\tag{2}$$

where  $\alpha = e^2/\hbar c$  (in Gaussian units) is the fine structure constant,  $\hbar = h/2\pi$  is the reduced Planck's constant, *c* the speed of light *in vacuo*, *m* is the rest mass of the positron and *e* is the magnitude of its electric charge, while  $\mu_{\rm B} = e\hbar/2mc$  is the Bohr magneton, and  $\Omega_e = \Omega_e(\vec{r}, t) = eB/mc$  is the local positron gryofrequency, where  $B = B(\vec{r}, t) = |\vec{B}(\vec{r}, t)|$  is the magnitude of the total magnetic field at position  $\vec{r}$  and time *t*.

Characteristic anti-hydrogen translational temperatures T are such that translational motion remains entirely non-relativistic:

$$k_{\rm B}T \ll mc^2$$

where here  $k_{\rm B}$  is Boltzmann's constant. The temperature should also be sufficiently low so that as the anti-atom translates, the changes experienced in local magnetic field strength remain adiabatic with respect to spin dynamics:

$$\sqrt{\frac{k_{\rm B}T}{m}} \frac{|\vec{\nabla}\Omega_e|}{\Omega_e} \ll \Omega_e,\tag{3}$$

for spatial positions  $\vec{r}$  accessible to trapped anti-atoms. A related assumption is that the characteristic radial bounce frequency  $\omega_r$  and longitudinal bounce frequency  $\omega_z$  are both small compared to  $\Omega_e$ . Under these assumptions, the magnetic moment adiabatically tracks the direction of the field, and the classical COM dynamics is governed by the Hamiltonian

$$H = H(\vec{r}, \vec{p}, t) = \frac{1}{2m} p^2 + \mu_{\rm B} B(\vec{r}, t) + M \, \vec{g} \cdot \vec{r},\tag{4}$$

where  $p = |\vec{p}|, \vec{p} = m\vec{r}$  is the momentum of the anti-hydrogen. The + sign in front of  $\mu_B$  is appropriate for anti-atoms that are in a low-field seeking hyperfine state—those that can be stably trapped in a local minimum of  $B(\vec{r}, t)$ .

The study of anti-matter gravitational forces requires examining the anti-hydrogen dynamics for various assumed values of the ratio  $\mathcal{F} = M/m$  and comparing these results with experimental observation. The gravitational force modifies the dynamics in ways that depend on trap orientation, on field geometry, on initial conditions, and on the time profile of the trap turn-off. In ALPHA, an octupole field provides transverse confinement, and the trap axis is horizontal, perpendicular to  $\vec{g}$  [8]. ATRAP instead employs a quadrupole for transverse confinement, while the trap axis is vertical, parallel to  $\vec{g}$  [9].

In cylindrical coordinates  $(r, \phi, z)$  oriented such that the solenoidal field points along  $\hat{z}$ , the squared-magnitude of the total field (1) is

$$B^{2} = B^{2}(r,\phi,z,t) = B_{r}^{2}(r,\phi,z,t) + B_{\phi}^{2}(r,\phi,z,t) + [B_{mz}(r,z,t) + B_{pz}(r,\phi,z,t) + B_{b}]^{2},$$
(5)

where  $B_r$  and  $B_{\phi}$  are the radial and azimuthal field components, which arise from both the multipole and the mirror coils. Clearly, the general form of the trapping potential  $\mu_B B$  will depend non-trivially on  $(r, \phi, z)$  and possibly on *t* if field turn-off is modeled. However, since the decay of the magnetic fields is very slow, unless otherwise noted, our dynamical analysis will be performed presuming a *frozen* value of the Hamiltonian, and the explicit *t* dependence in  $B = B(\vec{r})$  or therefore  $H = H(\vec{r}, \vec{p})$  will generally be suppressed in the notation.

#### 1.3. Basic dynamic considerations: regular versus stochastic trajectories

We can gain some basic understanding of the dynamics if we temporarily ignore the radial component of the mirror field and any end effects from the multipole. Under these simplifications, an order- $\ell$  multipole field yields  $B_r^2 + B_{\phi}^2 \propto r^{2\ell-2}$ , with no  $\phi$ -dependence in field magnitude, i.e. B = B(r, z). For a vertical trap, the total (magnetic and gravitational) potential  $U(\vec{r}) \equiv \mu_{\rm B}B + M\vec{g}\cdot\vec{r}$  is then axially symmetric and separable, i.e.  $U(\vec{r}) = U_r(r) + U_z(z)$ , and the longitudinal anti-hydrogen motion along *z* is *uncoupled* from the transverse motion in the  $(r, \phi)$  plane. The trajectories are regular and fully determined by integrating two one-degree-of-freedom Hamiltonian systems, namely

$$H_{\parallel}(z, p_z) = \frac{1}{2m} p_z^2 + U_z(z), \tag{6}$$

$$H_{\perp}(r, p_r; p_{\phi}) = \frac{1}{2m} p_r^2 + \frac{1}{2mr^2} p_{\phi}^2 + U_r(r),$$
(7)

where  $p_r$  and  $p_z$  are, respectively, the radial and longitudinal components of the momentum, and the azimuthal component  $p_{\phi}$  represents the angular momentum along  $\hat{z}$ .

In this situation, there are three dynamical invariants: the perpendicular energy  $H_{\perp} = E_{\perp}$ , the parallel energy  $H_{\parallel} = E_{\parallel}$ , and the angular momentum  $p_{\phi} = mrv_{\phi}$ , where  $v_{\phi} = (\dot{y}x - \dot{x}y)/r$ is the azimuthal velocity. Any one trajectory with total energy  $E = E_{\parallel} + E_{\perp}$  will not be ergodic and will not explore the entire energy hypersurface  $H(\vec{r}, \vec{p}) = E$ . Consider the consequences of very slowly lowering the transverse confining field, i.e.  $U_r \rightarrow 0$  as  $t \rightarrow \infty$ . With uncoupled motion there will be no correlation between the axial dynamics, where gravity acts, and the transverse dynamics; the motions are uncoupled and non-ergodic. Consider an anti-atom that has a kinetic energy below the level of transverse potential barrier, but above the axial potential barrier. Such an anti-atom is confined transversely, but may escape the trap axially. Nonetheless, it will remain confined if enough of its energy is tied up in transverse motion; because there is no coupling, it would never come to possess sufficient energy to overcome the axial barrier.

In more realistic geometries, some amount of coupling will be caused by the radial components of the mirror field, by the octupole end effects, and by higher-order multipole contributions. If the coupling were sufficient to make the motion fully ergodic, then an anti-hydrogen with total energy E exceeding the lowest of the axial trapping potentials  $U_{\min}$  would eventually escape. Knowing  $U_{\min}$  would then allow one to obtain a bound on M by varying only the radially confining potential. Such ergodicity appears to have been implicitly assumed in the gravitational discussion in [5].

Since the dynamics in a realistic magnetic field formed by mirror and multipole coils are not fully integrable, nor expected to be fully ergodic, numerical simulation may be required. For small coupling, large regions of phase space should remain integrable. The KAM theorem [11] suggests that the majority of resonant tori will survive sufficiently small perturbations and the corresponding trajectories remain quasiperiodic. In this case, many anti-atoms would remain trapped even when, ostensibly, they appear to have sufficient energy to escape axially.

The remainder of this paper is organized as follows. In section 2, a perturbation theory is used to study the influence of coupling on the anti-atom dynamics. A discussion of numerical issues and detailed simulation results for a vertical trap with a field profile similar to that of the ATRAP experiment are presented in section 3. These results indicate weak coupling between the transverse and longitudinal dynamics, which may be typical for other existing atom traps [12] as well. An alternative approach to measuring anti-hydrogen gravitational mass in a vertical trap, which involves turning off the mirror fields (which does not require anti-atom ergodicity), is also discussed. Our conclusions are given in section 4.

#### 2. Analytical description of single anti-atom motion

Detailed analysis of single anti-atom dynamics in a magnetostatic trap is crucial for understanding anti-hydrogen losses, laser cooling of trapped anti-hydrogen, and limitations of different approaches to measuring the gravitational mass of anti-hydrogen. While there is no general solution for the full three-dimensional anti-atom trajectory in arbitrary fields, the analysis can be considerably simplified and some insight provided by the case of a trap with nearly-separable confining potentials.

To begin, we apply canonical Hamiltonian perturbation theory [13] to analyze single antiatom motion and then use obtained results in section 3.3 to compare numerical simulations with analytical predictions.

# 2.1. Perturbation theory for weakly coupled motion

Consider anti-hydrogen motion in an almost separable potential  $U(r, \phi, z)$ , i.e.  $U(r, \phi, z) = U_r(r) + U_z(z) + \delta U(r, \phi, z)$ , with  $\delta U$  much smaller in magnitude than  $U_r(r) + U_z(z)$ . After rewriting the original (frozen) Hamiltonian (4) as

$$H(r,\phi,z,p_r,p_{\phi},p_z) = \frac{p_r^2}{2m} + \frac{p_{\phi}^2}{2mr^2} + \frac{p_z^2}{2m} + U_z(z) + U_r(r) + \delta U(r,\phi,z) = H_0 + \delta U, \quad (8)$$

the term  $\delta U$  can be considered as a perturbation to the integrable system with integrable Hamiltonian  $H_0$ . For trap designs like those to be discussed in section 3.2, the magnitude of the perturbation  $\delta U$  may be comparable in relative magnitude to the trapping well depth (reaching O(1/3) for the vertical quadrupole trap). However, at least in our examples, this maximal value for  $\delta U$  is accessible to only those anti-atoms that are weakly trapped in both radial and axial directions, so the perturbation theory should provide some insight into more typical trajectories.

The first step in applying the perturbation theory to equation (8) is to find the actionangle variables of the unperturbed Hamiltonian  $H_0$ . The axial motion is uncoupled from the transverse oscillations [13]:

$$I_z(H_{\parallel}) = \frac{1}{2\pi} \oint p_z \,\mathrm{d}z,\tag{9}$$

where  $I_z$  is the axial action, and the integration is performed over a closed trajectory solving  $p_z^2/2m + U_z(z) = H_{\parallel}$ . The frequency of the axial oscillations is  $\omega_z = \dot{\psi}_z = \partial H_{\parallel}/\partial I_z$ , where  $\psi_z$  is the angle variable canonically conjugate to  $I_z$ . Assuming that the magnetic field profile  $U_z$  is almost quadratic in some vicinity of z = 0,  $\omega_z(I_z)$  is nearly constant for small  $I_z$  (when the anti-atom oscillates near the center of the trap). However, when  $I_z$  becomes so large that the anti-atom trajectory passes near one of the mirror coils, the frequency  $\omega_z(I_z)$  decreases, vanishing eventually at  $I_z = I_z^*$ , where the anti-atom turning point reaches a local maximum of  $U_z(z)$ . This trajectory corresponds to a separatrix in the  $(p_z, z)$  phase space (figure 1).

The radial action  $I_r$  can be found similarly. First consider a canonical transformation of  $H_{\perp} = p_r^2/2m + p_{\phi}^2/2mr^2 + U_r(r)$  effected by the generating function:

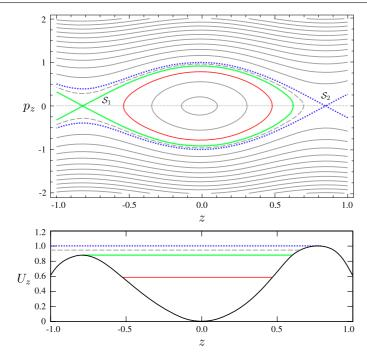
$$\Psi(r,\phi,I_r,P_\phi) = \int p_r(r;I_r,P_\phi) \,\mathrm{d}r + P_\phi\phi,\tag{10}$$

where  $p_r(r; I_r, P_{\phi})$  solves equations of motion for  $p_{\phi} = P_{\phi}$  and  $H_{\perp} = H_{\perp}(I_r, P_{\phi})$ , with  $I_r(H_{\perp}, p_{\phi})$  given by

$$I_r(H_\perp, p_\phi) = \frac{1}{2\pi} \oint p_r(r; H_\perp, p_\phi) \,\mathrm{d}r. \tag{11}$$

5

A I Zhmoginov et al



**Figure 1.** Phase space portrait of dynamical system governed by  $H_{\parallel} = p_z^2/2m + U_z(z)$  showing two separatrices passing through the lower  $S_1$  (bold solid) and the higher  $S_2$  (dotted) axial potential barriers (top); and a corresponding axial potential profile  $U_z(z)$  (bottom). The axial coordinate *z* is normalized to the device half-length *L*,  $p_z$  is normalized to  $\{2m \max_z [U_z(z) - U_z(0)]\}^{1/2}$ , and  $U_z$  is normalized to max $[U_z(z) - U_z(0)]$ .

After this transformation,  $H_{\perp}$  becomes a function of the new actions  $I_r$  and  $P_{\phi}$  and is independent of the new  $2\pi$ -periodic angles  $\psi_r$  and  $\psi_{\phi} = \phi + \Delta$ , where

$$\Delta(r; I_r, P_\phi) \equiv \int^r \frac{\partial p_r}{\partial P_\phi} \,\mathrm{d}r. \tag{12}$$

The canonical angles are generally defined up to an overall constant. In the following, we choose  $\psi_r = 0$  when the anti-atom is closest to the device axis and  $\psi_z = 0$  when the *z* coordinate reaches its maximum, and  $\Delta(r = 0) = 0$ .

It is generally difficult to obtain analytical expressions for the frequencies  $\omega_r \equiv \dot{\psi}_r = \partial H_{\perp}/\partial I_r$  and  $\omega_{\phi} \equiv \dot{\psi}_{\phi} = \partial H_{\perp}/\partial P_{\phi}$ . Their values are related at  $P_{\phi} = 0$ , when the antiatom velocity has a vanishing azimuthal component. Introducing the full period of transverse oscillation  $T_{\perp}(I_r)$ , one can see that  $\phi$  has a period  $T_{\perp}$ , while  $\psi_r$  has a period  $T_{\perp}/2$ . Then, recalling that  $\phi = \psi_{\phi} - \Delta(\psi_r; I_r, P_{\phi})$ , one obtains  $\psi_{\phi}(t + T_{\perp}/2) - \psi_{\phi}(t) = \phi(t + T_{\perp}/2) - \phi(t)$ and, therefore,  $\omega_{\phi} T_{\perp}/2 = \pi$ , or  $\omega_{\phi} = \omega_r/2$ .

#### 2.2. Axisymmetric perturbation

First, consider the case of a purely axisymmetric perturbation  $\delta U(r, z)$ . The Hamiltonian written in action-angle variables is

$$H(\vec{I}, \vec{\psi}) = H_0(I_r, I_z) + \sum_{k=-\infty}^{\infty} \sum_{l=-\infty}^{\infty} \delta U_{k,l}(I_r, I_z) e^{ik\psi_r + il\psi_z},$$
(13)

6

where  $\delta U_{k,l}$  are the radial/azimuthal Fourier components of  $\delta U(\vec{\psi}; \vec{I})$ . The only resonances are, therefore, of the form  $k \omega_r + l \omega_z = 0$ . This can be rewritten as:

$$k \int_{z_1}^{z_2} \frac{\mathrm{d}z}{\sqrt{H_{\parallel} - U_z(z)}} = -l \int_{r_1}^{r_2} \frac{\mathrm{d}r}{\sqrt{E - H_{\parallel} - U_r(r) - \frac{P_{\phi}^2}{2mr^2}}},\tag{14}$$

where  $z_1$ ,  $z_2$ ,  $r_1$ , and  $r_2$  are the longitudinal and radial turning points, and  $H_{\parallel}$  is a function of  $I_z$ . Note that for the pure quadrupole field with  $U_r \sim r^2$ , the right-hand side of equation (14) is independent of E,  $I_z$ , and  $P_{\phi}$ , while the left-hand side is a function of  $I_z$  only.

Consider a long trap with the radius  $R_w$  much smaller than the longitudinal half-length Z. The ratio  $\omega_r/\omega_z$  scales as  $Z/R_w$  and the axial scale of the perturbation  $\delta U$  will be on the order of the characteristic coil radius  $R_c$ . Since the perturbation maximum is reached at  $R \approx R_w$  near the mirrors, the resonance harmonics  $\delta U_{k,l}$  and the corresponding resonance widths  $\delta I \sim \sqrt{|\delta U_{k,l}|}$  grow with increasing anti-atom energy. But even for the highest-energy anti-atoms,  $\delta U_{k,l}$  is roughly proportional to  $(R_c/L) \max[\delta U] \exp(-k|R_c/R_w|)$  and is small. In this case, the radial anti-atom oscillations are adiabatic [14, 15]. Assuming that most neighboring resonances do not overlap, the system dynamics within resonance islands is expected to be regular, becoming stochastic in small vicinities of the island separatrices only. However, since  $\omega_z(I_z)$  vanishes at the critical point  $I_z^*$  (see section 2.1), there will be an area in the phase space where resonances accumulate and overlap [16], thus forming a stochastic layer in a vicinity of the separatrix at  $I_z = I_z^*$  [14, 15].

The systems with axisymmetric perturbations  $\delta U(r, z)$  possess another non-generic property which does not survive once azimuthal angle dependence is introduced. Namely, for small  $\delta U$ , *all* anti-hydrogen trajectories, even stochastic ones, are localized and cannot change their energy by more than a certain finite amount. With any amount of angular dependence, this is no longer the case and, in fact, some trajectories in certain time-dependent two-dimensional dynamical systems are known [17] to 'diffuse' indefinitely albeit slowly, reaching any chosen value of action at some sufficiently late moment of time. Known as Arnold Diffusion, this phenomenon will be at least partially responsible for slow anti-atom loss from the stationary quadrupole and octupole traps (see section 3.3.1).

## 2.3. Non-axisymmetric perturbation

2.3.1. Resonances. Consider next an angle-dependent perturbation of the form  $\delta U(r, \phi, z) = \delta V(r, z) \cos n\phi$  for some fixed integer *n*. The Hamiltonian is now:

$$H(\vec{I}, \vec{\psi}) = H_0(I_r, I_z) + \frac{1}{2} \sum_{k,l} \delta V_{k,l}(I_r, I_z) (e^{in\phi} + e^{-in\phi}) e^{ik\psi_r + il\psi_z},$$
(15)

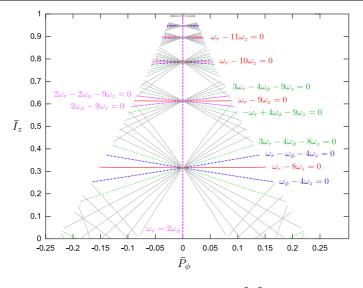
where  $\delta V_{k,l}$  is the angular Fourier component of  $\delta V(\vec{\psi}; \vec{I})$ . After substituting  $\phi = \psi_{\phi} - \Delta(\psi_r; I_r, P_{\phi})$ ,

$$H = H_0(I_r, I_z) + \sum_{k,l} \left( \delta W_{k,l,n}(I_r, I_z) \, \mathrm{e}^{\mathrm{i}k\psi_r + \mathrm{i}l\psi_z + \mathrm{i}n\psi_\phi} + \delta W_{k,l,-n}(I_r, I_z) \, \mathrm{e}^{\mathrm{i}k\psi_r + \mathrm{i}l\psi_z - \mathrm{i}n\psi_\phi} \right), \tag{16}$$

where  $\delta W_{k,l,n}$  is calculated given all the  $\delta V_{k,l}$  as well as  $\Delta(\psi_r)$ . Since the angle-dependent harmonic is fixed, the resonance condition becomes:

$$Q_{k,l,\pm n}(\vec{I}) \equiv k\,\omega_r + l\,\omega_z \pm n\,\omega_\phi = 0. \tag{17}$$

Since all frequencies in equation (17) are functions of  $I_r$ ,  $I_z$  and  $P_{\phi}$ , one can find the resonances in action space. Fixing the total energy  $H_0(I_r, I_z, P_{\phi}) = E$ , the resonance curves can, for example, be plotted in the  $(I_z, P_{\phi})$  coordinates. Let  $\mathcal{R}_n^E$  be the set of such curves in the  $(I_z, P_{\phi})$ space corresponding to  $Q_{k,l,\pm n} = 0$  for some  $k, l \in \mathbb{Z}$ . Such a plot is shown in figure 2 for



**Figure 2.** Resonances  $k\omega_r + l\omega_z + s\omega_\phi = 0$  in the  $(\bar{I}_z, \bar{P}_\phi)$  space plotted for E = 390 mK in a vertical quadrupole trap: |s| = 0 (solid red), |s| = 1 (dash-dotted blue), |s| = 2 (dashed magenta), |s| = 4 (dotted green). Only resonances with |k| < 10, |l| < 12 and |s| < 12 are shown. The action  $I_z$  is normalized to the action of the separatrix trajectory corresponding to  $\bar{I}_z = 1$ , and  $\bar{P}_\phi = P_\phi/(mR_w v)$ , where  $v = \sqrt{2E/m}$  and  $R_w$  is the wall radius. Note that for a perturbation with n = 4, all |s| = 1, |s| = 2 and |s| = 4 resonances affect anti-atom dynamics.

the quadrupole trap design discussed in more detail in section 3.3. Notice that the resonances  $k \omega_r + l \omega_z = 0$  in figure 2 are characterized by nearly constant values of  $I_z$ , due to the fact that both sides of equation (14) are independent of  $P_{\phi}$  for the pure quadrupole field.

2.3.2. Resonance widths. Characterizing anti-atom dynamics in phase space requires a knowledge of locations and widths of all important resonances. For sufficiently small  $\delta V$ , the characteristic width of the resonance  $Q_{k,l,s}(I_r, I_z, P_{\phi}) = 0$  is defined by the amplitude of resonant oscillations  $\Delta I_r \approx |k| \Delta I$ ,  $\Delta I_z \approx |l| \Delta I$  and  $\Delta P_{\phi} \approx |s| \Delta I$ , where [18]

$$\Delta I = 4 \sqrt{\frac{|\delta W_{k,l,s}|}{|\partial_*^2 H_0|}},\tag{18}$$

and  $\partial_* \equiv k \,\partial/\partial I_r + l \,\partial/\partial I_z + s \,\partial/\partial P_{\phi}$ .

Although, for a wide class of smooth functions, the widths  $\Delta I$  are expected to decrease exponentially with |k|, |l|, and |s|, the calculation of the exact value of  $\delta W_{k,l,s}$  is generally quite complex. However, it can be simplified for the  $Q_{k,l,0} = 0$  and  $Q_{h,0,-2h} = 0$  resonances. Indeed,  $\delta W_{k,l,0}$  for n = 0 is given by:

$$\delta W_{k,l,0} = \frac{1}{2} \, \delta V_{k,l}. \tag{19}$$

On the other hand, recalling that  $Q_{h,0,-2h}$  vanishes at  $P_{\phi} = 0$ , one obtains for n = 2h:

$$\delta W_{h,0,-2h} = \frac{1}{(2\pi)^2} \sum_{k=-\infty}^{\infty} \int_0^{2\pi} \int_0^{2\pi} \int_0^{2\pi} \delta V_{k,0} \cos(2h\phi) \,\mathrm{e}^{\mathrm{i}k\psi_r - \mathrm{i}h\psi_r + 2\mathrm{i}h\psi_\phi} \,\mathrm{d}\psi_r \,\mathrm{d}\psi_\phi. \tag{20}$$

After substituting  $\phi = \psi_{\phi} - \Delta$ , this becomes:

$$\delta W_{h,0,-2h} = \frac{1}{2\pi} \sum_{k=-\infty}^{\infty} \int_{0}^{2\pi} \frac{\delta V_{k,0}}{2} e^{2ih\Delta + ik\psi_r - ih\psi_r} \,\mathrm{d}\psi_r = \delta V_{0,0}/2, \tag{21}$$

8

where we have used the fact that  $2\Delta \equiv \psi_r \pmod{2\pi}$  for  $P_{\phi} = 0$ . In the following section, we use equations (17), (19), and (21) to find resonances, estimate their widths, and reach some qualitative conclusions about anti-hydrogen dynamics in the trap.

#### 3. Numerical simulations

In this section, numerical simulations of single anti-atom motion, aimed at assessing the ergodicity of anti-atom trajectories and studying the feasibility of gravitational measurement techniques, are discussed.

## 3.1. Computational framework

Anti-hydrogen dynamics were simulated using both standard Runge–Kutta and fourth-order symplectic schemes to integrate the COM equations of motion  $\vec{r} = +\partial H/\partial \vec{p}$  and  $\vec{p} = -\partial H/\partial \vec{r}$ , where the frozen Hamiltonian *H* is given by equation (4). The magnetic field profile  $B(\vec{r})$  was calculated from the presumed configurations of magnetic coils at some fixed reference time. Since determining the magnetic field using the Biot–Savart law or series expansions for each anti-atom at each moment of time would be quite computationally expensive, we precalculated *B* on a fixed lattice and then interpolated *B* at instantaneous anti-atom positions. Given the representation  $B(\vec{r}) = \sum_{n=0}^{\infty} B_{2n}(r, z) \cos(2n\phi + \theta_{2n})$ , in the configurations of interest, harmonics  $B_n$  with n > 2 for quadrupole traps and n > 4 for octupole traps can be neglected. Therefore, instead of storing a three-dimensional array of *B* values, we calculated  $B_0(r, z)$  and  $B_{2\backslash 4}(r, z)$  on a two-dimensional lattice. The angular harmonics  $B_0$  and  $B_{2\backslash 4}$  were calculated using a fast Fourier transform of  $B(\vec{r})$  on a ring  $(r, \phi_i, z)$ , where  $\phi_i = 2\pi i/N$  with N = 64.

Using only bilinear interpolation to find  $B_0$  and  $B_{2\backslash4}$  at some intermediate point would be undesirable, since the force acting on each anti-atom is proportional to  $\nabla B$ , which would then be a discontinuous function causing noise and large numerical errors in anti-hydrogen trajectories. Instead, we used a bicubic interpolation, which produced a  $C^1$ -smooth approximation of  $B(\vec{r})$ . Finding coefficients of the interpolating bicubic polynomial for  $B_k(r, z)$  required a knowledge of  $B_k$ ,  $\partial B_k/\partial r$ ,  $\partial B_k/\partial z$  and  $\partial^2 B_k/\partial r \partial z$  at each point of the lattice.

## 3.2. Trap geometries

Three device designs were considered: (a) a vertically-oriented quadrupole trap with parameters similar to those of the ATRAP experiment, in which ergodicity and feasibility of gravitational measurements via lowering of the radial confining potential were studied; (b) a vertically-oriented octupole trap otherwise similar to the ALPHA apparatus, which we used to analyze alternative approaches to anti-hydrogen gravitational mass measurements; and (c) a horizontally-oriented octupole trap similar to the actual ALPHA apparatus (to be discussed elsewhere).

In all device designs, the background magnetic field  $\vec{B_b}$  was directed along  $\hat{z}$ , with magnitude equal to 1 T. In a device design motivated by ATRAP [5, 9] (but not an exact model), two mirror coils of radius  $R_p = 10.4$  cm were placed at |z| = Z = 10 cm (figure 3). The total current of approximately 265 kA flowing through each mirror coil increased the magnetic field at the trap center to 2.2 T, while creating a 375 mK axial well depth. The quadrupole coil was modeled as a combination of four rectangular loops with longer sides of length 2Z = 20 cm directed along  $\hat{z}$  and shorter sides of length  $R_l \approx 6$  cm directed along either  $\hat{x}$  or  $\hat{y}$  (figure 3). Each loop coil located at  $|x| = R_l$  or  $|y| = R_l$  carried the total current

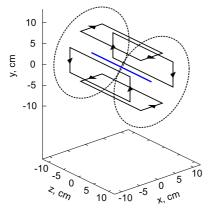


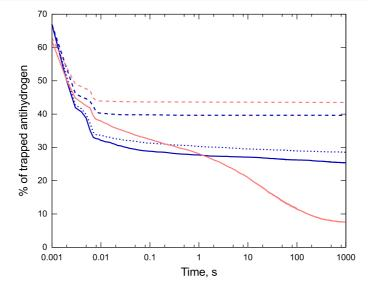
Figure 3. Set of coils used in our numerical simulations: quadrupole coils (solid) with current directions shown with arrows and mirror coils (dashed). The solenoid creating a constant background field is not shown.

of approximately 360 kA. As a result, a 375 mK radial well was also created. The trap walls, on which the anti-hydrogen are assumed to immediately annihilate, were chosen to be at |z| = 1.2Z and at  $r = R_w = 1.8$  cm. In a realistic trap, there are no actual walls at |z| = 1.2Z, but all anti-atoms reaching this location will never return to the trapping volume and will annihilate shortly thereafter. Performing the angular Fourier decomposition of *B* inside this volume, one obtains  $|B_4(r, z)| < 60$  G, while  $B_0$  is between 2 T and 3 T, and  $|B_2| \le 0.25$  T. Neglecting octupole and higher-order angular harmonics is therefore justified for this trap.

In a trap design based on that of ALPHA, the mirror coils located at |z| = Z = 13.7 cm created a 670 mK axial well depth for anti-hydrogen. The octupole coil was modeled as a combination of eight rectangular loops with longer sides of length 2Z, located at a distance  $R_l = 2.3$  cm from the device axis and connected by shorter sides of length  $2R_l \tan(\pi/8)$ . The magnetic field created by the octupole reached 1.5 T on the trap wall ( $R_w = 2.22$  cm). Simulated anti-atoms were assumed to annihilate upon encountering this wall or else when reaching |z| = L = 15 cm.

## 3.3. Vertical trap simulation

3.3.1. Ergodicity of anti-atom trajectories. As discussed in section 1, a suggested method of measuring the gravitational mass of trapped anti-hydrogen by lowering the radial well depth of a vertically-oriented trap and observing annihilations of escaping anti-atoms [5] implicitly assumes the ergodicity of anti-atom trajectories. The assumption of ergodic trajectories with energy higher than the lowest of the axial trapping potentials,  $U_{\min} \approx 350$  mK, was investigated numerically by simulating anti-atom escape from the vertical quadrupole trap described in section 3.2. In our simulations,  $6 \times 10^3$  anti-atoms were initialized in the trap center homogeneously within a cylinder of radius 1 cm and length 2 cm. The ratio  $\mathcal{F} = M/m$  of the anti-atom gravitational mass M to the inertial mass m was chosen to be 200, in accordance with the limit asserted in [5]. Initial anti-atom velocities were distributed isotropically, and their energies were chosen randomly and homogeneously from a range  $U_{\min} \leq E \leq 550$  mK. The anti-atom phase space positions were then numerically evolved in time in static fields for  $10^3$  seconds, during which a typical anti-atom performed about  $2 \times 10^5$  axial and more than  $7 \times 10^5$  transverse oscillations. Every anti-atom encountering the device wall was assumed to annihilate immediately, causing the total number of trapped anti-atoms to drop over time.



**Figure 4.** Fraction f(t) = n(t)/n(0) of anti-atoms remaining trapped in a device as a function of time. Simulations were performed for 6000 anti-atoms with energies within a range 350 mK  $\leq E \leq$  550 mK for a trap with a quadrupole coil simulated by  $B(r, \phi, z) = B_{q0}(r, z) + B_{q2}(r, z) \cos 2\phi$  (blue solid) and a trap with an octupole coil simulated by  $B(r, \phi, z) = B_{o0}(r, z) + B_{o4}(r, z) \cos 4\phi$  (red solid). Anti-hydrogens escape from axisymmetric potentials which, although not realizable in multipole traps, share the same angle-averaged profiles with quadrupole and octupole traps were also simulated: a trap with  $U(r, z) = \mu B_{q0} + Mgz$  (blue dashed) and a trap with  $U(r, z) = \mu B_{o0} + Mgz$  (red dashed). The gravitational to inertial mass ratio  $\mathcal{F} = M/m$  was equal to 200 in all simulations except for one, where anti-atom escape from a quadrupole trap with  $B(r, \phi, z) = B_{q0}(r, z) + B_{q2}(r, z) \cos 2\phi$  assuming  $\mathcal{F} = 1$  was analyzed (blue dotted).

Figure 4 plots the simulated fraction of anti-atoms remaining in the trap as a function of time, f(t) = n(t)/n(0), from t = 0 s to t = 1000 s. Different numerical integration schemes showed good agreement, and indicated that after 1000 s more than 25% of all anti-atoms remained trapped in the device with only 2.5% of anti-atoms escaping in the last 999 s. That is to say, most escaping anti-hydrogens are not actually trapped and escape very early—about 90% anti-atoms which do escape leave the trap within the first 10 ms, which is comparable to a single axial bounce time. On other hand, out of those trapped in the device, only about 20% escape in 1000 s due to energy exchange between different degrees of freedom. The fact that in our simulations there exist anti-atoms trapped in the system for 1000 s is not consistent with the assumption of ergodicity; instead, it indicates the existence of bounded regular trajectories. Simulations below (see 8) show that the assumptions implicit in [5] are not valid and  $\mathcal{F} = 200$  cannot be distinguished from  $\mathcal{F} = 1$  with this methodology.

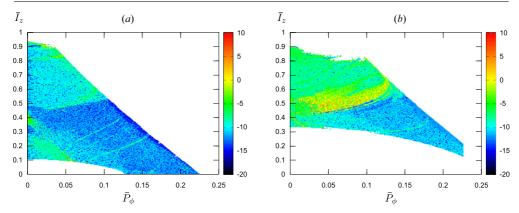
It is instructive to see the effect of the angle-dependent harmonic in  $B(\vec{r})$  on the antiatom escape rate. In one of our simulations, we considered an axisymmetric potential  $U(r, z) = \mu B_{q0}(r, z) + Mgz$  identical to the quadrupole potential except for an artificially suppressed  $\mu B_{q2}(r, z) \cos 2\phi$  term (figure 4). This potential has the same angle-averaged profile as in the quadrupole field, but it cannot be physically realized. In this case, similar to the previous quadrupole simulation, more than 50% of all anti-atoms escaped within the first 10 ms. However, f(t) at later times was much flatter in the axisymmetric system, suggesting that the angular resonances may be responsible for a slow anti-atom transport in phase space. Indeed, such resonances may lead to Arnold diffusion, which slowly empties resonance layers, driving resonant anti-atoms to the walls. The resonance effect of the angular harmonics is even more strongly pronounced in fields with higher multipole perturbations. To observe such effects, we simulated anti-atom dynamics in the octupole field by changing the total number of loop currents in the vertical quadrupole trap described in section 3.2 from four to eight and also increasing the current  $I_q$  by approximately four times to create a similar radial potential barrier, while also reducing the transverse coil size from R to 0.6 R. The survival fraction f(t) obtained for the octupole field  $B = B_{o0} + B_{o4} \cos 4\phi$  and the axisymmetric potential  $U(r, z) = \mu B_{o0} + Mgz$  are shown in figure 4. Although the axisymmetric potential  $U(r, z) = \mu B_{o0} + Mgz$  cannot actually be realized in a multipole magnetic trap, simulating anti-atom dynamics in it helps to highlight the role of angular perturbations in long-time anti-atom dynamics.

3.3.2. Comparison with analytical predictions and frequency map analysis. The majority of anti-atoms trapped for more than 10 ms in the quadrupole trap configuration considered above would appear to exhibit regular trajectories. This can be explained qualitatively using the formalism outlined in section 2. After calculating  $I_r$  and  $I_z$  numerically, using equations (9) and (11), the frequencies  $\omega_r$ ,  $\omega_{\phi}$ , and  $\omega_z$  are obtained by differentiating the unperturbed Hamiltonian expressed as a function of the corresponding actions  $\vec{I}$ . Knowing these canonical frequencies, we identify all resonances for anti-atoms with fixed energy E and plot them in  $(I_z, P_{\phi})$  space. Figure 2 shows such a plot for a vertically-oriented quadrupole trap (section 3.2) and E = 390 mK, with resonances  $Q_{k,l,s} \equiv k \omega_r + l \omega_z + s \omega_{\phi} = 0$  and  $|k| \leq 10$ ,  $|l| \leq 12$ , and  $|s| \leq 12$ . (Without limitation on k, l, and s, the entire plot is covered by a dense set of curves at this resolution.) The triangular shape of the plot is due to the fact that  $H_{\perp}(I_r, P_{\phi}) = E - H_{\parallel}(I_z)$ decreases as  $I_z$  increases.

Not all resonances shown in figure 2 influence the dynamics significantly. For example, consider a trap with a perturbation possessing only one angular harmonic, i.e.  $\delta U(r, \phi, z) = V(r, z) \cos n\phi$ . For n = 0, corresponding to an axisymmetric perturbation, all resonances have the form  $k \omega_r + l \omega_z = 0$ . For n = 1, the only resonances affecting anti-atom motion are those  $\mathcal{R}_1^E$  solving  $Q_{k,l,\pm 1} = 0$  (shown with dash-dotted lines in figure 2). The number of resonances increase with a quadrupole field (n = 2). Indeed, every resonance  $Q_{k,l,\pm 1} = 0$  is also a resonance for n = 2 since  $Q_{2k,2l,\pm 2} = 2Q_{k,l,\pm 1}$ , i.e.  $\mathcal{R}_1^E \subseteq \mathcal{R}_2^E$ . Other resonances  $Q_{k,l,\pm 2} = 0$  for which either k or l is an odd number, including the resonance  $\omega_r = 2\omega_{\phi}$  at  $P_{\phi} = 0$  (see section 2.1), are shown in figure 2 with yellow dashed lines. For the octupole perturbation with n = 4, the number of resonances increases even further since, again,  $\mathcal{R}_1^E \subseteq \mathcal{R}_2^E \subseteq \mathcal{R}_4^E$ , i.e. the set of all resonances  $Q_{k,l,\pm 4} = 0$  also includes resonances  $Q_{k,l,\pm 1} = 0$  and  $Q_{k,l,\pm 2} = 0$ . This effect may be partially responsible for the presence of a larger fraction of anti-atoms with stochastic trajectories in the octupole traps (figure 4).

The fraction of anti-atoms affected by a specific resonance depends on its width. Using equations (19) and (21), the widths of resonances  $Q_{k,l,0} = 0$  and  $Q_{h,0,-2h} = 0$  can be calculated numerically for a vertically-oriented trap with parameters similar to those of ATRAP (figure 2). The resonance  $Q_{1,0,-2} = 0$  is then shown to affect a large fraction of trapped anti-atoms, while  $Q_{k,l,0} = 0$  resonances have much smaller widths. Therefore, since there is no resonance overlap over a large phase space volume, most anti-atom trajectories are expected to be regular.

The predicted locations of resonances (along with their widths) and the associated stochastic layers can be verified numerically using a variation of the frequency map analysis (FMA) method [19]. The core idea behind this technique is to test system coordinates like  $I_k e^{i\psi_k}$  for quasiperiodicity. Treating such a variable as a function of time, one can approximate it as a sum of harmonics  $\sum_{k=1}^{N} A_k e^{i\Omega_k t}$  with  $|A_{k+1}| \leq |A_k|$  and then compare the values of  $A_k$  and  $\Omega_k$  on different non-intersecting time intervals. If the frequencies and amplitudes change considerably along a single anti-atom trajectory, it can be regarded as a sign of

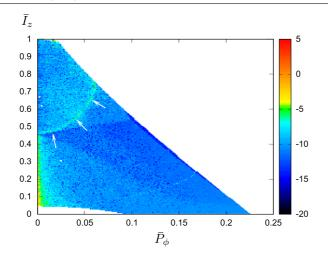


**Figure 5.** Frequency map analysis (FMA) diagram [19] showing  $D(\bar{P}_{\phi}, \bar{I}_z) = \ln |1 - \Omega_B / \Omega_A|$  for  $P_{\phi}(t)$  in a vertical quadrupole trap. Primary frequencies  $\Omega_A$  and  $\Omega_B$  are calculated numerically over two successive 4 s time intervals A and B. Blue and green colors correspond to regular quasiperiodic trajectories. Values of  $\bar{P}_{\phi}$  and  $\bar{I}_z$  together with  $\psi_r = \psi_z = \psi_{\phi} = 0$  define the initial conditions for the system trajectory with: (a) E = 390 mK and (b) E = 475 mK.

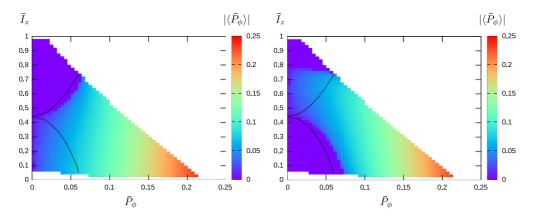
stochasticity. Figure 5 shows the FMA maps obtained by analyzing  $P_{\phi}(t)$  for initial angles  $\psi_{\phi} = \psi_r = \psi_z = 0$  and energies E = 390 mK and E = 475 mK. The initial conditions corresponding to chaotic anti-atom motion are shown with yellow and red in figure 5. This figure and other numerical results obtained for different initial angles suggest that nearly all anti-atoms with energy E = 390 mK are characterized by quasiperiodic trajectories (shown with blue) rather than chaotic motion. Higher energy anti-atoms with E = 475 mK, however, are more likely to exhibit stochastic dynamics. Emergence of stochastic orbits for higher energies can be attributed to the fact that many anti-atoms can now reach regions near the wall  $(r = R_w)$  at  $z \approx Z$ , where the angle-dependent perturbation of the trapping potential becomes particularly strong. Note, however, that emergence of stochasticity does not necessarily imply rapid anti-atom loss. In fact, the majority of anti-atoms with initial states within the bright area in figure 5(b) were shown to stay in the system for at least 100 s.

Some of the main features of the FMA maps shown in figure 5 can be related to our analytical predictions. Since agreement is better observed for weaker perturbations  $\delta U$ (characteristic of traps with smaller radii), consider an artificial system with a trapping potential  $U(r, \phi, z) = U_0 + (U_2/4) \cos 2\phi$ , where  $U_0$  and  $U_2$  are calculated for a vertical quadrupole trap discussed in section 3.2. Calculating locations and widths of resonance islands, all resonances except for  $\omega_r = 2\omega_{\phi}$  can be shown to affect only a small region of the system phase space. On the other hand, the width of the resonance  $\omega_r = 2\omega_{\phi}$  calculated using equation (21) is sufficiently large to affect almost half of all 390 mK anti-atoms. Interestingly, the perturbation harmonic  $\delta W_{1,0,2}$  corresponding to this resonance and considered as a function of  $I_z$  for  $P_{\phi} = 0$ passes through zero at some  $I_z = I_*$ . This means that the phase portrait of the resonance island shifts in phase by  $\pi$  after  $I_z$  goes through  $I_*$ . As a result, both when  $I_z < I_*$ ,  $\psi_{\phi} = 0$  or when  $I_z > I_*, \psi_{\phi} = \pi$ , the anti-atom is initialized over a saddle point and, thus, all such orbits are not trapped within the resonance, but lie outside of the resonance island. On the other hand, for  $I_z > I_*$ ,  $\psi_{\phi} = 0$  or  $I_z < I_*$ ,  $\psi_{\phi} = \pi$ , the system state is initialized over a stable stationary point, and the corresponding orbit turns out to be trapped for  $P_{\phi}$  smaller than the maximum resonance width.

These analytical predictions are in agreement with the FMA map shown in figure 6. Indeed, the bright green round curve in figure 6 corresponds to the separatrix of the resonance  $\omega_r = 2\omega_{\phi}$ , which can also be visualized by plotting the average  $P_{\phi}(t)$  for different anti-



**Figure 6.** A FMA map similar to that in figure 5(a), obtained for E = 390 mK in a system with a trapping potential  $U = U_0 + (U_2/4) \cos 2\phi$ , where  $U_0$  and  $U_2$  are calculated for the vertical quadrupole trap (section 3.2). Color palette is altered to highlight the parabolic curve (white arrows) containing strongly nonlinear trajectories. It corresponds to the boundary of the resonance island over the stable stationary point (figure 7). The straight line at  $\bar{P}_{\phi} = 0$  corresponds to trajectories near the saddle point.



**Figure 7.** Dependence of  $|\langle \bar{P}_{\phi}(t) \rangle| (\bar{l}_z, \bar{P}_{\phi})$  calculated for E = 390 mK in a system with a trapping potential  $U = U_0 + (U_2/4) \cos 2\phi$ , where  $U_0$  and  $U_2$  are obtained for the vertical quadrupole trap (section 3.2): (a) all anti-atoms are initialized with  $\psi_r = \psi_{\phi} = \psi_z = 0$ , (b) anti-atoms are initialized with  $\psi_{\phi} = \pi$  and  $\psi_r = \psi_z = 0$ . The boundary (dotted line) of the resonance  $\omega_r = 2\omega_{\phi}$  at  $P_{\phi} = 0$  calculated using equation (21) contains two branches, for which the corresponding one-dimensional phase portraits are shifted by  $\pi$  with respect to each other. For one of these branches (bottom curve on figure (a)) the initial condition with  $\psi_r = \psi_{\phi} = 0$  initializes the system state over the stable stationary point, which makes  $\langle P_{\phi} \rangle = 0$  within the maximum width of the resonance island.

atom trajectories (figure 7). If the anti-atom orbit is trapped within this resonance,  $\langle P_{\phi} \rangle = 0$ , while for anti-atoms outside of the resonance island,  $\langle P_{\phi} \rangle$  is finite. By crossing the separatrix, one would therefore expect to see a jump in  $\langle P_{\phi} \rangle$ . The analytical predictions for the resonance width and for  $I_*$ , shown in figure 7 for  $\psi_{\phi} = 0$  and  $\psi_{\phi} = \pi$ , would seem to agree with the  $\langle P_{\phi} \rangle$  jumping near the actual separatrix.

3.3.3. Radial barrier shutdown. In the previous section, based on the numerical simulation of dynamics governed by the frozen Hamiltonian, we inferred that, for our numerical example, a significant fraction of trapped anti-atoms with  $E \ge U_{\min}$  have regular trajectories. This makes the assumption of trajectory ergodicity unjustified. However, it is still possible that the anti-atom gravitational mass can influence how anti-atoms escape as the radial potential well lowers with the decrease of the quadrupole coil current  $I_q$ . Suppose that the shutdown of the quadrupole coil starts at  $t = t_0$ . If, for a fixed profile  $I_q(t)$ , the fraction of trapped antiatoms  $f(t) = n(t)/n(t_0)$  is different for different values of  $\mathcal{F}$ , one can use an experimental measurement of f(t) to infer bounds on the gravitational mass. In the following, we compare simulations of f(t) for  $\mathcal{F} = 1$  and  $\mathcal{F} = 200$ .

We next identify the multipole field with the field  $\vec{B}_q(\vec{r}, t)$  created by the quadrupole coils. Introducing  $\alpha(t) = I_q(t)/I_q(t_0)$  so that  $\vec{B}_q(\vec{r}, t) = \alpha(t) \vec{B}_q(\vec{r}, t_0)$ , the field strength can be written as:

$$\begin{aligned} |\vec{B}| &= \sqrt{B_z^2 + B_r^2 + B_{\phi}^2} = \left\{ [B_{bz} + B_{pz} + \alpha B_{qz}(\vec{r}, t_0)]^2 \\ &+ [B_{pr} + \alpha B_{qr}(\vec{r}, t_0)]^2 + \alpha^2 B_{q\phi}^2(\vec{r}, t_0) \right\}^{1/2} = \sqrt{B_A^2 + 2\alpha G + \alpha^2 B_q^2(\vec{r}, t_0)}, \end{aligned}$$
(22)

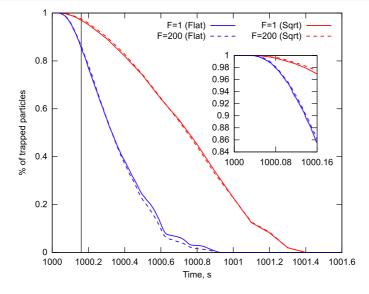
where  $B_A^2 = (B_{bz} + B_{pz})^2 + B_{pr}^2$ ,  $G = B_{pr}B_{qr}(\vec{r}, t_0) + (B_{bz} + B_{pz})B_{qz}(\vec{r}, t_0)$ , and the subscripts  $r, \phi$  denote the radial and azimuthal components of vectors, respectively.

Equation (22) was implemented numerically by tabulating zeroth-order and second-order azimuthal harmonics of  $B_A^2$ , G and  $B_q^2(\vec{r}, t_0)$  independently. The simulated anti-hydrogen ensemble contained 64 000 anti-atoms with an energy distribution  $\mathcal{N}(E) dE$  scaling like  $\sqrt{E} dE^3$  [2, 20]. All anti-atoms were initialized with energy below 550 mK, because any antiatom with higher energy leaves the device within 10 ms. We compared the loss of anti-atoms due to the quadrupole coil shutdown for  $\mathcal{F} = 1$  and  $\mathcal{F} = 200$ . For the first  $t_0 = 1000$  s, the quadrupole coil is energized  $\alpha(t < t_0) = 1$ . Then, the quadrupole coil is turned off with a characteristic time scale on the order of 1 s. A choice of  $\alpha(t) = \exp[-2(t-t_0)^2/(t-t_0+0.8 s)]$ for  $t \ge t_0$ , similar to the reconstructed radial trapping potential shown in figure 3(b) of [5].

The time-dependence of the fraction of anti-atoms remaining trapped after the initiation of shutdown is shown in figure 8. According to figure 8, the dependencies f(t) calculated for  $\mathcal{F} = 1$  and  $\mathcal{F} = 200$  are virtually identical. Introducing the moment of time  $t_{\rm R} \approx 1000.16$  s when the radial potential barrier at z = 0 drops down to  $U_{\rm min}$ , one observes that, while approximately 3% of anti-atoms escape the device prior to  $t_{\rm R}$  in a system with  $\mathcal{F} = 1$ , about 2.5% of anti-atoms escape over the same time interval when  $\mathcal{F} = 200$ . Note that if the antiatom motion were ergodic, no anti-atom de-trapping would be observed until  $t = t_{\rm R}$  for the case where  $\mathcal{F} = 200$ .

Of course, the fact that in ATRAP, about 10% of all annihilation events were detected before  $t = t_R$  [5] could be attributed to the fact that the actual anti-atom distribution function might differ significantly from  $\sqrt{E} dE$ . Additional simulations performed with a flat distribution function, containing only anti-atoms with energies in a range 350 mK  $\leq E \leq$ 550 mK, were shown to be in close agreement with results obtained for a  $\mathcal{N}(E) dE \propto \sqrt{E} dE$ distribution and, in this case, the fraction of anti-atoms escaping before  $t = t_R$  reached 7%. A small deviation of 0.5% between the graphs of f(t) for  $t < t_R$  shown in figure 8 could, in principle, be detected in an experiment. Note, however, that we infer that only approximately four anti-hydrogen annihilations (with five expected cosmic events) were observed in total in [5] in the relevant time region between  $t = t_0 = 1000$  s and  $t = t_R = 1000.16$  s. This count rate is at least two orders of magnitude lower than that necessary to resolve the differences between the curves shown in figure 8.

<sup>&</sup>lt;sup>3</sup> Unfortunately, we do not have enough information to infer an actual anti-atom distribution in ATRAP.



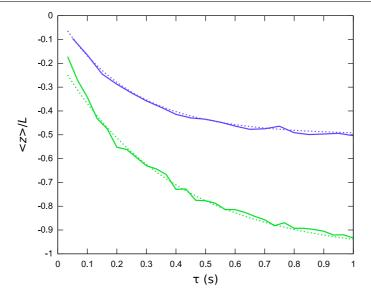
**Figure 8.** Survival fraction  $f(t) = n(t)/n(t_{shut})$  in the quadrupole trap under the assumption that  $\mathcal{F} = 1$  (solid) or  $\mathcal{F} = 200$  (dashed). Anti-atoms are initialized with a  $\sqrt{E} dE$  distribution and  $E \leq 550 \text{ mK}$  (black) and with a flat distribution and  $350 \text{ mK} \leq E \leq 550 \text{ mK}$  (gray). The vertical line corresponds to a time  $t_{\rm R} = 1000.16 \text{ s}$  at which the radial trapping potential drops down to  $U_{\rm min} = 350 \text{ mK}$ . The inset shows a zoomed in region for  $t < t_{\rm R}$ .

We infer from these simulations that one cannot establish a limit of  $\mathcal{F} < 200$  using the technique described above with a vertical quadrupole trap. Note that the two distributions studied here are very different, but lead to the same conclusion.

In the following section we turn our attention an improved technique.

3.3.4. Axial barrier shutdown. A natural alternate approach for measuring the anti-hydrogen gravitational mass involves lowering the axial trapping barrier in a vertical trap. Recall that if M > 0, the gravitational potential Mgz lowers the trapping potential at the bottom of the trap and raises it at the top, relative to the trap center; for M < 0, the trapping potential is lowered at the top and raised at the bottom. Assuming that currents in both coils are very nearly equal at each moment of time, and that the magnetic field they produce is decreasing in magnitude sufficiently slowly, nearly all anti-atoms with M > 0 will be expected to exit at the bottom of the trap, where the trapping potential is slightly lower (figure 1). For M negative, anti-hydrogen would instead preferentially exit the trap at the top. Observing the vertical location of anti-hydrogen annihilations during slow shutdown of mirror coils may, therefore, be a useful experimental technique for quickly assessing the sign of M. Preliminary estimates of the required shutdown time and a numerical simulation of such an experiment are discussed below.

The characteristic *adiabatic* time-scale  $\tau_*$ , on which the trapping potential should be lowered in order to determine the sign of M can be estimated by analyzing the axial motion under the Hamiltonian  $H_{\parallel}(p_z, z, t)$ . Suppose that M > 0 and consider an anti-atom which is about to cross the inner separatrix  $S_1$  passing through the saddle point of the lower potential barrier (figure 1). Let  $T(H_{\parallel}, t)$  be the period of the anti-hydrogen trajectory calculated for a frozen potential profile U(z), and let T be the smallest period of all orbits between two separatrices. If T is sufficiently large, the anti-atom may cross another separatrix  $S_2$  passing through the saddle point of the upper potential barrier, after the time  $\Delta \tau = (2MgL/U)\tau$ , where



**Figure 9.** Dependence of  $\langle z \rangle / L$  on  $\tau$  for 100 mK anti-hydrogen atoms trapped in a vertical octupole trap with parameters similar to those of ALPHA (section 3.2) with: (*a*) artificial separable potential  $\overline{U}(r, z) = U(r, 0, 0) + U(0, 0, z) - U(0, 0, 0)$  (green solid) and (*b*) realistic trapping potential  $U(r, \phi, z)$  (blue solid). Two fitted exponential functions  $\exp(-2.6\tau - 0.2) - 1$  (green dotted) and 0.5( $\exp(-4.1\tau) - 1$ ) (blue dotted) are shown for reference.

*U* is the trap depth and  $\tau$  is the field shutdown time. As a result, the probability for such an anti-atom to leave the device at the top  $(p_z > 0)$  will be approximately equal to the probability of leaving at the bottom  $(p_z < 0)$ . On the other hand, if  $\mathcal{T} \ll \Delta \tau$ , nearly all anti-hydrogen crossing  $S_1$  will leave the device at the bottom before reaching  $S_2$ . The field shutdown is then adiabatic if it occurs on a time-scale much larger than  $\tau_*$  defined by:

$$\frac{2MgL}{U}\tau_* = \mathcal{T}.$$
(23)

The value of  $\mathcal{T}$  can be estimated by recalling that  $T(H_{\parallel})$  goes to infinity (logarithmically) near both separatrices, and the minimum of T is therefore comparable to

$$\mathcal{T} \sim l_z \sqrt{\frac{2m}{U}} \left[ \ln \left( \frac{4U}{MgL} \right) + \frac{2L}{l_z} \right],\tag{24}$$

where  $l_z$  is the characteristic scale length of the axial confining potential. Assuming that M = m, this estimate suggests that for 100 mK anti-hydrogen with a Gaussian distribution trapped in a device similar to ALPHA,  $\tau_*$  is expected to be ~ 1 s. To verify this conjecture, numerical simulations of anti-hydrogen escaping from a trap with a separable potential  $\overline{U}(r,z) = U_r(r) + U_z(z)$ , where  $U_r(r) = U(r,0,0)$ ,  $U_z(z) = U(0,0,z) - U(0,0,0)$ , and  $U(r,\phi,z) = \mu B$  is the confining potential of an ALPHA-like apparatus described in section 3.2, were performed. Lowering the current in the mirror coils according to  $I_m(t) = I_{m0} e^{-(t-t_0)/\tau}$ , we calculated the *z* coordinates of all simulated annihilation events and plotted their average  $\langle z \rangle$  as a function of  $\tau$ . As expected, this average annihilation position  $\langle z \rangle(\tau)$ , shown in figure 9, converges to the bottom of the trap -L as  $\tau$  goes to infinity. The characteristic time-scale of this dependence is on the order of a second, in agreement with the prediction for  $\tau_*$ .

If implemented, this experimental technique allows one to distinguish between  $\mathcal{F} > \alpha(\tau)$ and  $\mathcal{F} < -\alpha(\tau)$  with  $\alpha(\tau) \to 0$  as  $\tau \to \infty$ . Choosing a sufficiently large  $\tau$ , it might even allow one to distinguish  $\mathcal{F} \ge 1$  from  $\mathcal{F} \le -1$  for even 300 mK anti-hydrogen atoms. Unfortunately, however, this proposed technique would be very sensitive to possible deviations of the actual trapping potential  $U(r, \phi, z)$  from its separable approximation  $\overline{U}(r, z)$ . One consequence of the non-separability of  $U(r, \phi, z)$  is the emergence of stochastic layers near the separatrices. If the layers overlap, anti-atom dynamics within the region confined by  $S_1$  and  $S_2$  will be stochastic, and the approximate expression derived for  $\mathcal{T}$  will no longer be valid. On the other hand, a small non-separable field component  $\delta U = U - \overline{U}$  may perturb low-energy anti-hydrogen trajectories as the mirror coils are being shut down. Indeed, if the oscillations of  $I_z$  due to the perturbation  $\delta U$  are sufficiently strong and exceed the distance between the separatrices, anti-atoms will cross both of them numerous times. As a result, anti-atoms with M > 0 will retain a finite probability of leaving the device at the top, even if the field shutdown is infinitely slow.

This effect can be observed by simulating 100 mK anti-hydrogen escape from a device with a realistic trapping potential  $U(r, \phi, z)$ . Now  $\langle z \rangle(\tau)$  does not converge to -L as  $\tau \to \infty$ , but instead becomes saturated at  $\langle z \rangle \approx -7.5$  cm (figure 9). Therefore, increasing the shutdown time  $\tau$  (beyond about 0.5 s in our case) does not necessarily lead to a substantial decrease of  $\alpha(\tau)$  nor to improvement of the anti-hydrogen gravitational mass measurement.

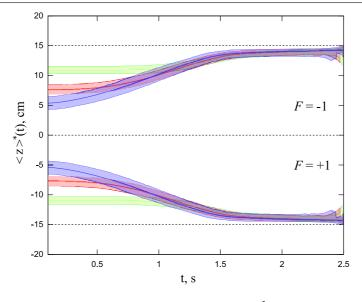
3.3.5. Accuracy of the gravitational mass measurement. As discussed in the previous section,  $\langle z \rangle$  of escaping particles measured in a vertical trap with de-energized mirror coils can be very sensitive to the gravitational mass M of the cold anti-hydrogen. This effect could, in principle, be used to determine the value of M, or simply check whether M is greater or smaller than zero. Here, we study the accuracy of such a hypothetical test by comparing  $\langle z \rangle$  for  $\mathcal{F} = -1$  and  $\mathcal{F} = 1$ , assuming that there are only 500 annihilation observations. To accomplish this, we follow the procedure discussed in [4], namely we calculate the reverse cumulative averages  $\langle z \rangle_k^*(t)$  for 640 sets  $s_k$ , each containing 500 simulated annihilation events. This reverse cumulative average is defined as the average z of events occurring after the time t, i.e.

$$\langle z \rangle_k^*(t) \equiv \left(\sum_{i \in s_k, t_i < t} z_i\right) \left(\sum_{i \in s_k, t_i < t} 1\right)^{-1}.$$
(25)

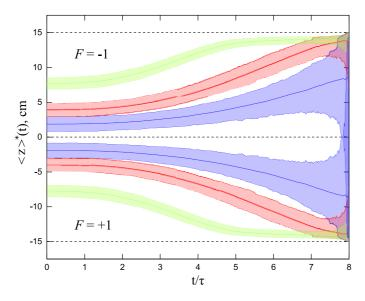
Likely statistical fluctuations of  $\{\langle z \rangle_k^*\}$  can then be visualized [4] by plotting a confidence region  $[z_1(t), z_2(t)]$ , chosen in such a way that the intervals  $(-\infty, z_1)$  and  $(z_2, \infty)$  each contain only 5% of the values of  $\{\langle z \rangle_k^*\}$ .

The simulations were performed for a vertical trap with parameters similar to those of the ALPHA apparatus. The confidence regions for  $\mathcal{F} = \pm 1$ , but with different values of the anti-hydrogen temperature and shutdown times, are shown in figures 10 and 11. In these simulations, the time profile of the current in the mirror coils was chosen to be  $I_{\rm m}(t) = I_{\rm m0} e^{-t/\tau}$  with  $\tau = 0.05$  s, 0.1 s, and 0.3 s (we have chosen  $t_0 = 0$  for simplicity). We find that a measurement of  $\langle z \rangle$  for  $\tau = 50$  ms and a  $\sqrt{E} \exp(-E/kT)$  dE particle distribution, with  $T \leq 600$  mK, can be used to distinguish between F = -1 and F = +1 hypotheses with a 95% confidence. In other words, a measurement  $\langle z \rangle > 0$  (< 0) is inconsistent with  $\mathcal{F} = +1$  ( $\mathcal{F} = -1$ ) hypothesis since this average lies outside of the 95%  $\langle z \rangle$ -confidence region simulated for  $\mathcal{F} = +1$  ( $\mathcal{F} = -1$ ). Note that calculating  $\langle z \rangle$  of late-time events can further improve the accuracy of the method (figure 10). Simulations performed for a horizontal ALPHA trap suggest [4] that a similar test on the sign of M can be accomplished only for cold plasmas and a large octupole coil shutdown time. Fixing the anti-hydrogen temperature at 30 mK, we see that two 95% confidence regions for  $\mathcal{F} = \pm 1$  intersect when  $\tau < 0.2$  s.

A I Zhmoginov et al



**Figure 10.** Reverse cumulative averages  $\langle z \rangle_{\pm}^{*}$  of all  $3.2 \times 10^{5}$  annihilation events and corresponding confidence regions (blue for T = 300 mK, red for T = 100 mK and green for T = 30 mK) obtained numerically for anti-atoms with  $\mathcal{F} = 1$  (bottom) and  $\mathcal{F} = -1$  (top) in a vertical trap with  $\tau = 300 \text{ ms}$ . The bands indicate the 90% confidence region for 500 anti-hydrogen atoms. The assumed particle distribution is  $\sqrt{E} \exp(-E/kT)$ .



**Figure 11.** Reverse cumulative averages  $\langle z \rangle_{\Sigma}^*$  of all  $3.2 \times 10^5$  annihilation events and corresponding confidence regions (blue for  $\tau = 50$  ms, red for  $\tau = 100$  ms and green for  $\tau = 300$  ms) obtained numerically for 100 mK anti-atoms with  $\mathcal{F} = 1$  (bottom) and  $\mathcal{F} = -1$  (top) in a vertical trap. The bands indicate the 90% confidence region for 500 anti-hydrogen atoms. The assumed particle distribution is  $\sqrt{E} \exp(-E/kT)$ .

A more accurate gravitational mass measurement using axial barrier shutdown in a vertical trap compared to a similar measurement in a horizontal trap comes at a price of higher sensitivity to systematic field uncertainties. Distinguishing between  $\mathcal{F} = -1$  and  $\mathcal{F} = +1$ 

with a 95% confidence requires that the external field perturbations near magnetic mirrors are much smaller than 10 G. Additional simulations of a vertical trap similar to ALPHA have not shown any systematic effects that would require magnetic coil alignment or precision beyond what seems feasible. The limit on the shutdown time found to be approximately equal to 50 ms.

## 4. Conclusions

Measuring the ratio of the gravitational to inertial mass in neutral anti-hydrogen is possible in vertical and horizontal traps, but will require detailed simulations of the nonlinear dynamics of trapped anti-atoms, as these dynamics affect the nature of any signal of the gravitational interaction, and limit the accuracy with which it might be extracted. Our study of a vertical quadrupole trap based on the ATRAP experiment shows that the claimed experimental sensitivity is not realized with an experimental methodology inferred from [5]. Surprisingly, insufficient stochasticity can limit schemes to measure the gravitational mass of anti-matter. In particular, because of a *lack* of ergodicity, radial shutdown in a vertical trap does not appear to offer much sensitivity to  $\mathcal{F} = M/m$ . The coupling of axial and transverse motions and the related notion of stochasticity of typical trajectories in phase space plays especially important roles in other measurement techniques as well. In some cases, Arnold diffusion [17, 18, 21] and other consequences of stochasticity can limit the precision with which gravitational interactions can be inferred. The simplicity of the quasi-one-dimensional dynamics in a vertical trap with varying axial potential makes this measurement technique more feasible than a similar measurement in a horizontal trap. Also, particle detectors need only to be placed on top and bottom of the trap, and the studies here have not found systematic effects that require field alignment or precision beyond what seems feasible. This technique should be able to distinguish upward from downward acceleration,  $\mathcal{F} = \pm 1$  with existing magnet technology and careful analysis of systematics.

# Acknowledgments

This work was supported by the US Department of Energy (Grant DE-FG02-04ER41289), NSF and LBNL-LDRD.

## References

- [1] Andresen G B et al (ALPHA Collaboration) 2010 Nature 468 673
- [2] Andresen G B et al (ALPHA Collaboration) 2011 Nature Phys. 7 558
- [3] Amole C et al (ALPHA Collaboration) 2012 Nature 483 439
- [4] Amole C et al (ALPHA Collaboration) 2013 Nature Commun. 4 1785
- [5] Gabrielse G et al (ATRAP Collaboration) 2012 Phys. Rev. Lett. 108 113002
- [6] Kellerbauer A et al 2008 Nucl. Instrum. Methods Phys. Res. B 266 351
- [7] Chardin G et al (GBAR Collaboration) 2011 CERN Report No CERN-SPSC-2011-029/SPSC-P-342 30/09/2011 unpublished (Geneva: CERN)
- [8] Bertsche W et al (ALPHA Collaboration) 2006 Nucl. Instrum. Methods Phys. Res. A 566 746
- [9] Gabrielse G et al (ATRAP Collaboration) 2008 Phys. Rev. Lett. 100 113001
- [10] Robicheaux F 2008 J. Phys. B: At. Mol. Opt. Phys. 41 192001
- [11] Arnold V I, Kozlov V V and Neishtadt A I 2006 Dynamical Systems III. Mathematical Aspects of Classical and Celestial Mechanics, Encyclopedia of Mathematical Sciences vol 3 (Berlin: Springer)
- [12] Pinkse P W H, Mosk A, Weidemüller M, Reynolds M W, Hijmans T W and Walraven J T M 1998 Phys. Rev. A 57 4747
- [13] Landau L D and Lifshitz E M 1976 Mechanics Course of Theoretical Physics (Portsmouth, NH: Heinemann)
- [14] Surkov E L, Walraven J T M and Shlyapnikov G V 1994 Phys. Rev. A 49 4778

- [15] Surkov E L, Walraven J T M and Shlyapnikov G V 1996 Phys. Rev. A 53 3403
- [16] Chirikov B V 1960 J. Nucl. Energy Part C: Plasma Phys. 1 253
- Chirikov B V 1959 At. Energ. 6 630
- [17] Arnold V I 1964 Sov. Math. 5 581
- [18] Lichtenberg A and Lieberman M 1992 Regular and Chaotic Dynamics (Berlin: Springer)
- [19] Laskar J 1990 Icarus 88 266
- [20] Amole C et al (ALPHA Collaboration) 2012 New J. Phys. 14 015010
- [21] Rasband S 1997 Chaotic Dynamics of Nonlinear Systems (New York: Wiley)